

OFFICE OF THE PRESIDENT

Item 9.1

PRESENT TO BOARD: JANUARY 23, 2019

TO: SOUTH FLORIDA STATE COLLEGE

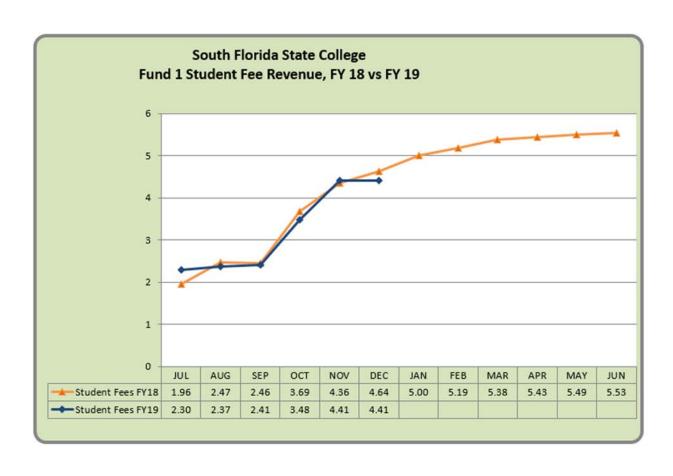
DISTRICT BOARD OF TRUSTEES

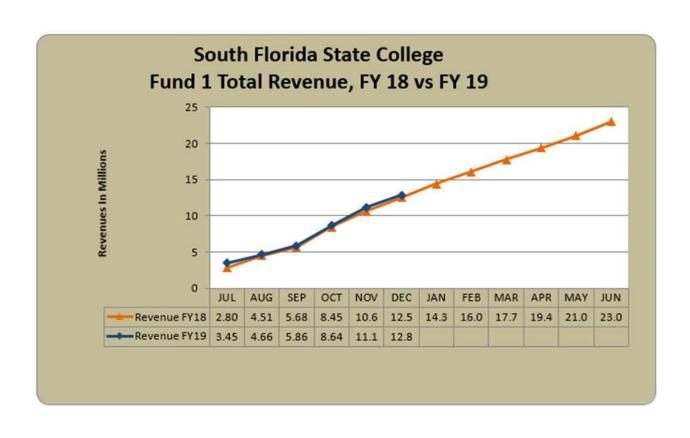
FROM: THOMAS C. LEITZEL

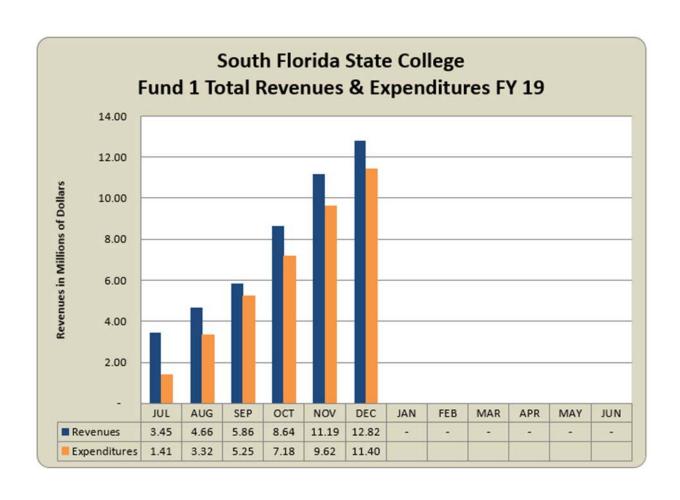
SUBJECT: FINANCIAL REPORT SUMMARY & GRAPHS - INFORMATION ITEM

Enclosed for your review are the graphs and a summary of revenues and expenditures compared to budgeted funds within the Operating Budget through

December 2018.







South Florida St					
	penditures for Fund 1				
For Month Ende	d December 31, 2018				Porcontogo
					Percentage Collected/Spent to
Code	Account Title	Budget Amount	Amount	Difference	Date
401-403XX	Tuition and Out of State Fees	4,210,370.00	3,849,038.60	361,331.40	91.42%
404XX	Lab Fees	489,113.00	340,576.22	148,536.78	69.63%
408XX	Technology Fees	185,938.00	154,512.72	31,425.28	83.10%
405-407XX, 409XX	Other Student Fees	128,591.00	69,602.75	58,988.25	54.13%
416XX	Grants and Contracts from Counties	582,800.00	50,000.00	532,800.00	8.58%
42110	FCSPF-General Revenue	12,162,902.00	6,081,418.51	6,081,483.49	50.00%
4215X	Performance Based Incentive	1,558,109.00	706,598.84	851,510.16	45.35%
42210	CO&DS Entitlement	1,100.00		1,100.00	0.00%
42610	FCSPF-Lottery	3,803,945.00	1,267,983.00	2,535,962.00	33.33%
429XX, 439XX	Indirect Costs Recovered	92,750.00	43,239.56	49,510.44	46.62%
441-44400	Cash/Non-Cash Contributions and Gifts	14,000.00	2,710.00	11,290.00	19.36%
46400	Use of College Facilities	100,000.00	37,740.59	62,259.41	37.74%
466XX, 467XX	Other Sales and Services	269,131.00	182,994.21	86,136.79	67.99%
48100	Interest and Dividends	10,000.00	9,601.78	398.22	96.02%
487XX, 489XX	Fines and Penalties/Miscellaneous	117,255.00	25,077.37	92,177.63	21.39%
49XXX	Transfers and Other Revenues	200,000.00	229.38	199,770.62	0.11%
	Total Revenue	\$ 23,926,004.00	\$ 12,821,323.53	\$ 11,104,680.47	53.59%
51XXX	Management	1,825,560.00	915,159.50	910,400.50	50.13%
52XXX	Instructional	4,810,220.00	2,014,849.42	2,795,370.58	41.89%
53XXX	Other Professional	2,748,874.00	1,405,687.84	1,343,186.16	51.14%
54XXX	Career Staff	2,457,549.00	1,207,453.53	1,250,095.47	49.13%
56XXX	Other Professional-Instructional	1,438,924.00	583,172.08	855,751.92	40.53%
57XXX	Other Professional-Tech/Clerical/Trade	156,599.00	60,318.33	96,280.67	38.52%
58XXX	Student Employment	25,000.00	4,168.33	20,831.67	16.67%
585XX	Employees Awards	328,039.00	324,825.42	3,213.58	99.02%
59XXX	Benefits	4,394,526.00	1,915,023.86	2,479,502.14	43.58%
	Total Personnel	\$ 18,185,291.00	\$ 8,430,658.31	\$ 9,754,632.69	46.36%
605XX	Travel	288,020.00	112,576.28	175,443.72	39.09%
61000	Freight and Postage	18,245.00	8,987.70	9,257.30	49.26%
615XX	Telecommunications	61,715.00	25,360.67	36,354.33	41.09%
62000	Printing	34,215.00	21,738.02	12,476.98	63.53%
625XX	Repairs and Maintenance	1,048,045.00	584,344.04	463,700.96	55.76%
63000	Rentals	156,570.00	75,228.32	81,341.68	48.05%
635XX, 637XX	Insurance	388,750.00	263,811.30	124,938.70	67.86%
640XX	Utilities	1,455,175.00	739,564.17	715,610.83	50.82%
645XX	Other Services	816,394.00	408,150.63	408,243.37	49.99%
64700	Grant Aid	2,280.00	4,227.46	(1,947.46)	
650XX	Professional Fees	196,530.00	45,260.54	151,269.46	23.03%
655XX	Education Office/Dept Material Supp	686,948.00	305,267.60	381,680.40	44.44%
657XX	Data Software	21,750.00	36,995.69	(15,245.69)	
66000	Maint/Construction Material/Supp	323,645.00	122,311.78	201,333.22	37.79%
665XX	Other Materials and Supplies	137,830.00	45,626.81	92,203.19	33.10%
670XX	Subscriptions/Library	51,635.00	19,357.28	32,277.72	37.49%
675XX	Purchases for Resale	45,075.00	14,687.97	30,387.03	32.59%
680XX	Scholarships	45,500.00	18,496.50	27,003.50	40.65%
69XXX	Transfers and Other Expenses	125,000.00	13,841.38	111,158.62	11.07%
	Total Current Expenses	\$ 5,903,322.00	\$ 2,865,834.14	\$ 3,037,487.86	48.55%
706XX	Minor Equipment >1000<5000	75,000.00	9,588.06	65,411.94	12.78%
	Furniture and Equipment	419,997.00	95,043.70	324,953.30	22.63%
/ 1111111		71.7.771.00		ULT.JUJ.JU	
71000	Total Capital Outlay		\$ 104,631.76		21.14%